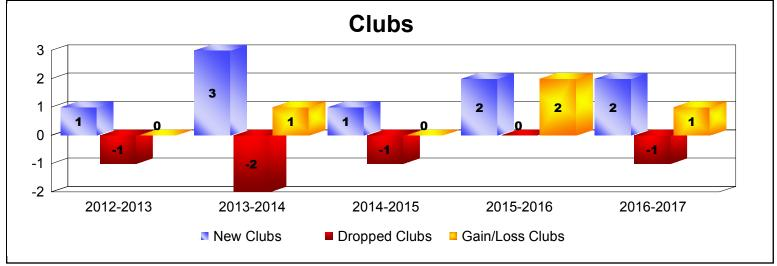
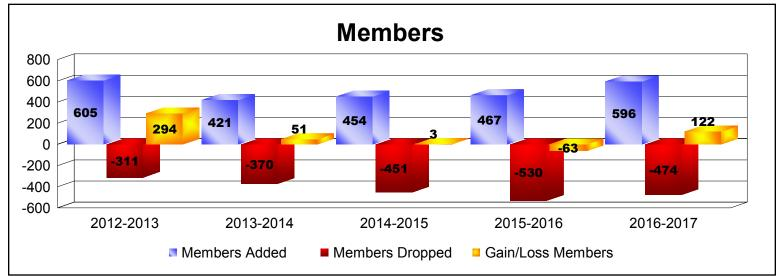
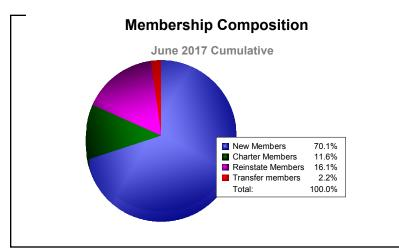
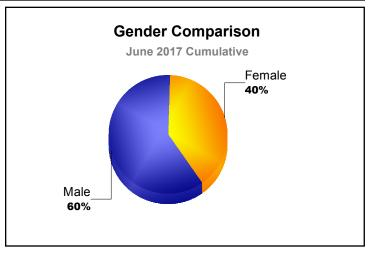
District 300A1 As of June 2017 Cumulative

Year	New Clubs	Dropped Clubs	Gain/ Loss Clubs	New Members	Charter Members	Reinstate Members	Transfer Members	Total Member Added	Total Members Dropped	Gain/ Loss Members
2012-2013	1	-1	0	531	32	29	13	605	-311	294
2013-2014	3	-2	1	301	93	17	10	421	-370	51
2014-2015	1	-1	0	384	34	18	18	454	-451	3
2015-2016	2	0	2	299	62	98	8	467	-530	-63
2016-2017	2	-1	1	418	69	96	13	596	-474	122
Average	2	-1	1	387	58	52	12	509	-427	81









MBR0065 Page 1 of 1 7/21/2017 12:50:01PM